November 2017 Page 1 of 8

Do you enjoy the newsletter? We appreciate when you share it with your friends! Bookmark and Share here:





Arizona Gourds

Updates from the desert southwest...

Printable PDF File

Welcome to the November issue of the Arizona Gourds newsletter!

Sorry it has taken me a while to get another issue of the newsletter out - I've been really busy with classes. May and Sept/Oct are always the busiest time of the year for me because of the great weather! I have been fortunate to travel to a couple of really lovely areas - Colorado Springs and Page, Arizona.

Check the class updates below - I am planning out my 2018 calendar and have some already scheduled. Are you interested in having me teach in your area? Please contact me to see if we can arrange something. You will have to provide a class location, but it can be a large garage, covered patio or a building where a some dust won't be a concern.

Coming next month: Gourds and Baskets. I'd love to feature photos of your work! Please send them to: bonnie@arizonagourds.com.

Would your gourd art to be featured? I add newsletter features on artists, space permitting. Please contact me.



Class updates

I am already scheduling classes for 2018. Keep an eye on the classes page for more offerings - they will be posted as soon as details are finalized. Here is what is currently on the schedule:

Feb 8-11 4 days of classes at the Wuertz Festival in Casa Grande AZ. Those classes will be posted for preview on Nov 14 on the Wuertz website, and open for registration at 9am MST on Nov 16. *I have nothing to do with the registrations for these. If you don't get in a class, please sign up for the wait list. Each year many people drop out or switch classes and many spaces become available to those on the wait list.

March 22-25 Folsom/Amador (northern California) classes. Please contact Barbara Rippetoe for more information. birippetoe@sbcglobal.net Classes will include Basic Power Carving, Doodles and Glass, Fancy Filigree and Carved Textures.

May 3-8 Indiana Gourd Show/ Workshop. I will teach at least one day at the Indiana Gourd Show (possibly more if there is enough interest) and will be doing a 2 day workshop on May 7-8 Please contact Ida Kennedy for more information. IKENNEDY5@msn.com Classes will include Basic Power Carving (Festival), Filigree/Spiral Carving and Pueblo Ladies (Workshop)

May 18-20 3 day workshop in Boise, Idaho. Please contact Chris Peters for more information at bonniegclass@gmail.com Classes will include Basic Power Carving, Swept Ashore and Carved Textures.

June 1-3 3 day retreat in Temecula, California. Please contact me for more information. bonnie@arizonagourds.com Classes are tentative, but will probably include Swept Ashore, Carved Textures, and Pueblo Ladies.

Enter your email address into the text box, and hit the submit button to join the **class updates notification list**.

1 0	ıhmit
1 0	JUITIL



*Please consider

shopping through

our Amazon link. ALL Amazon

purchases made through site links

help support
Arizona Gourds

extra!

and the search box

and the American Gourd Society

Artistry Award, It

costs you nothing

Just type what you are looking for into

the seach box below. *Can't see

the Arizona Gourds domain

the search box? Please disable

your ad blocker for

doing some of your online

What's new on the Arizona Gourds website?

Back in Stock - 6" extenders and finishing sanders - great for smoothing out the inside of your gourd for a professional finished appearance! These work great after cleaning with one of the fast

November 2017 Page 2 of 8



working carbide mushroom cleaners! On the Tools page.

New - Individual engraving burs. The small ball has a 3/32" head and is great for stippling and working in tight areas. The inverted cone also has about a 3/32" head, I use the sharp upper edge for carving fine details. Both have 3/32" shanks. On the <u>Carving Burs page</u>.

Back in Stock - Thunder drum springs with bead on one end - sold individually or in discounted packs of 5. On the <u>Musical Supplies page.</u>










New - Fetish Bear and Feather dangles - with hanging loop. 3 different sizes available. On the <u>Earrings and More page</u>.



"Gourds with Southwestern Motifs" - Revised Edition with added Filigree Carving chapter and updated Gallery.

The book has changed a bit - including a new lower cover price! Also, it now has an added "Filigree Carving" chapter, and an updated gallery section with newer work. (The original edition received nothing but 5 star reviews on Amazon.) Gourds with Southwestern Motifs on Amazon.com

Thank you! Your purchases made from Arizona Gourds and from our Amazon links enable us to keep these free newsletters and the Gourd Art Enthusiasts site available. **We sincerely appreciate your business.**

Arizona Gourds Newsletter Index

See all our old newlsetters from the past 10 years! Articles and Tips are indexed.

Newsletter Index

Feature: Basket/Gourd Artist Terrol Dew Johnson

Tucson's Old Pueblo gourd club is fortunate to have some amazing artists as part of our membership. One of our newest members is "TJ". TJ is an internationally recognized basketry artist who often incorporates gourds into his work. He is a member of the Tohono O'odham nation, and is one of the few male weavers in his tribe. He is a community leader and a nationally recognized advocate for Native communities and their traditional arts. He has won many prestigious awards, and his work is in the permanent collections of museums such as the Smithsonian Institution's National Museum of the American Indian and the Heard Museum. Last month, TJ gave our local club a demo and shared some of his innovative work.

Read more about the Tohono O'odham nation here: http://www.tonation-nsn.gov/history-culture/
Read more about the Terrol Johnson here: http://nationalbasketry.org/artist-profile-terrol-dew-johnson/

November 2017 Page 3 of 8





Top Right Photo: TJ shows a contemporary basket made from wood veneer strips and beargrass. The 2 gourds to the left are cut to make a negative space basket similar to the 2 finished ones shown in the bottom photos. The other items (gourd rattle and woven basket plaques are some of his other work. Traditional Tohono O'odham baskets are woven from yucca, beargrass, and devil's claw pods.

"Like" Arizona Gourds on Facebook to get special offers, up to the minute news about new products and classes, and other gourding updates. (Just a note - I don't add gourd friends on my personal page, I save that for family and non-gourding friends.)

NEW GROUP on Facebook - "Gourding Destash". This is the place to sell your used gourd tools and excess supplies. No fees to sell your surplus supplies and raw gourds.

Follow us on


Like

8.9K people like this. Sign Up to see what your friends like.

Feature: Gourd Travels

One of my favorite things about teaching gourd workshops is getting to travel through new areas. In September, I traveled to Colorado Springs, and visited Santa Fe and Taos, NM along the way. In October, I went to Page, Arizona and spend a couple of days doing activities between class sessions - I visited parts of Antelope Canyon, and took a raft trip through Glen Canyon. Here are just a few photos at classes (they were a blast!) and on the road.

November 2017 Page 4 of 8



Readers Mailbag:

Readers Mailbag:

November 2017 Page 5 of 8

Hi Bonnie, I finally finished the bighorn sheep gourd that I started in one of your classes! Take care and thank you for all you have taught me! **Colleen Heinemann - CO**



Hi Bonnie, Thank you for teaching in Colorado Springs. This my finished gourd from class. The bear is a sign of spiritual and physical power and courage. The embellishment on his back represents a special blessings bundle. The blue beads represent the sky; the dragonfly at the signifies happiness, speed and purity. The black leather cord represents Mother Earth. The Earth and Sky are connected with a turquoise Concho. It will be so much fun and lots of work to complete the other two gourd designs that I began in your class, but I'm so looking forward to it! Thanks again for your amazing instruction! Arlinda Hodges - CO



Readers Mailbag:

Hi Bonnie, Here is my finished Rusty Nail Gourd, I enjoyed the class!! Natalie Ashburn - AZ





Readers Mailbag: Hi Bonnie, My latest - it is 12" high and 38" around! Vicki Shell - TN



Readers Mailbag: Hi Bonnie, Here are two of my finished class gourds. Next efforts will be much better because I

learned a lot! Merle Dallison - CO

Tip of the Month: Seeing is Believing!

I don't know about you, but between normal aging and the start of cataracts, I just don't see as well as I used to, and it hinders my work. I have various pairs of reading glasses scattered throughout the house (different powers for reading, carving, etc.) and I own an Optivisor for really close work.





At a recent class, a couple of my students had a visor magnifier that had some added features that I really liked, and I have ordered one for myself! The Carson magnifier has an added small spot light feature (I need lots of light these days!) and it comes with different powers of lenses so you can change them if you need stronger magnification for close work, or if your eyes get progressively worse. If you end up having cataracts removed, you can go back to the lower powered lens! The lamp is powered by 3 replacable AAA batteries (not included) It has a limited lifetime warranty.

Click on the photo to see this item on Amazon. You can compare it to an Optivisor here. Optivisors have fixed powers and focal distances.

Featured Gourd of the Month: "Carved Textures - Flowing Washes"

Having fun with more contemporary designs. This piece has several different textures - including stylized pond ripples, waves, woven filigree and river rocks.

Featured Books:

November 2017 Page 6 of 8

*Check out the <u>Classes page</u> for a new gourd class based on this and other recent work.



Photos and design copyright © 2017 by Bonnie Gibson and may not be used without express written permission.

Thanks for checking out the latest news! Feel free to pass the newsletter link along to your friends. http://www.arizonagourds.com/November2017.html

Not receiving the newsletter? Join the newsletter mailing list

on the <u>Arizona Gourds home page</u>.
If you are receiving duplicate mailings, or want to unsubscribe from the newletter list, please send me an <u>email.</u>

Note: Not getting the emailed notices about the newsletters? It is probably going to your spam folder. YOU ONLY NEED TO SIGN UP ONCE.

*The current issue is always available from our home page.

Recommend This Site


Arizona Gourds HOME

Newsletter Index - article and tip index from all the past newsletters

Newsletter Index







Big Book of Pyrography Projects



Make it with Air Dry Clay

I usually try to choose books that are new or are related to some of the subjects in the newsletter. Ultimately, some of these titles may give you the inspiration to try something new in your own gourd work.

Let me know if you have a non-gourd art book that you find especially useful to you (a technique, a product, an new skill - anything that helps you with your gourd projects.. I'd love to showcase some of your favorites in the next newsletter! Drop me a note with the title/author of the book, your name, and why you like the book.

*Want to see my listing of top gourd books? Here is my "Listmania" listing on Amazon



You can use this Amazon search box link to find all kinds of books and other products. Amazon purchases made through the links on this website help to support this site.

*Please visit the book page links shown at right to view collections of related titles. Each topic includes a variety of suggested books about each subject. Gourds - General
Patterns and Designs
Gourds - Misc.
Musical Instruments

Pyrography Books

Carving Books

Weaving

Decorative Painting

I often get questions about shipping costs that are added to shopping cart sales. To clarify things, I've added a new page to the website,

Shipping Policies.

I am using a no-frills shopping cart program that has limitations and little flexibility. By not paying for expensive software, I can offer you lower prices on the website merchandise. I'm not looking to make a profit on shipping; if you order lightweight items you will likely get a refund or some freebies to make up for it. Please take a minute to look at the shipping policies page for clarification and explanation of how things work. If you ever have any questions, please feel free to email me directly. I value your business!

November 2017 Page 7 of 8

Home Amazon Search Site Map About the Artist Classes

Links Gourd Art for Sale Gourd Books Project Packets Drum & Musical

Bone Beads Special Embellishments Earrings & More Glass Supplies Inlay Supplies

Metals Misc Supplies Patina Paints Apoxie Sculpt Glues and Adhesives

Tools Woodburners Mini Saws Carving Burs Foredom Tools

Rotary Tool Accessories Micro-Pro Carver High Speed Air Tools High Speed Dental Burs Tutorial - Carving/ Inlay

Tutorial - Drum Making Tutorial - Lids Tutorial - E B Ornament Tutorial - Resin Inlay Tutorial - Candle Holder

Tutorial - Gold Leaf Tutorial - Luffa Gourd Soap Tutorial - Step by Step Tutorial - Photography Tips Tutorial - Workspace

Tutorial - Yerba Mate Gourd Puzzles Images - Before and After Images - Gourd Magic Newsletter Index

Shipping Policies

0006

November2017 Page 8 of 8